

1500+ US Consumers Balanced to Census



okeintel.com



- COFFEE VOLUME 20

Audience: 1,500 US Consumers Balanced To Census

CHECK BREAKDOWN: COFFEE

COFFEE CONSUMPTION

Coffee consumption is tracking about flat sequentially.

HOT VS. ICED COFFEE

Hot coffee continues to be favored over iced/cold brew coffee and espresso based drinks.

SBUX AND DNKN

Consumer preferences are holding steady with consumers slightly favoring chains (like SBUX and DNKN) vs. local coffee shops.

COFFEE US

BESPOKE MARKET INTELLIGENCE

Coffee

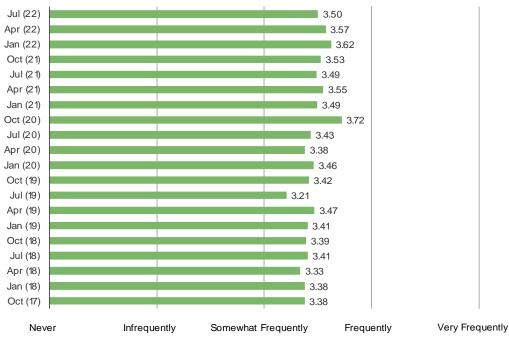
www.bespokeintel.com

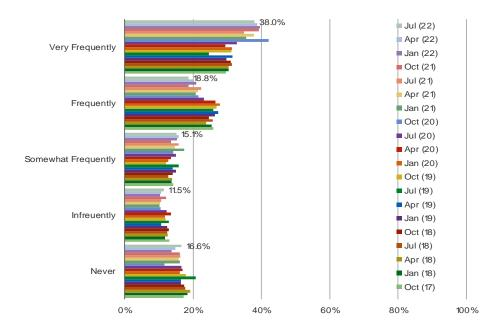
Audience: 1,500 US Consumers Date: July 2022

US DATA

HOW OFTEN DO YOU DRINK COFFEE?

Posed to all respondents.





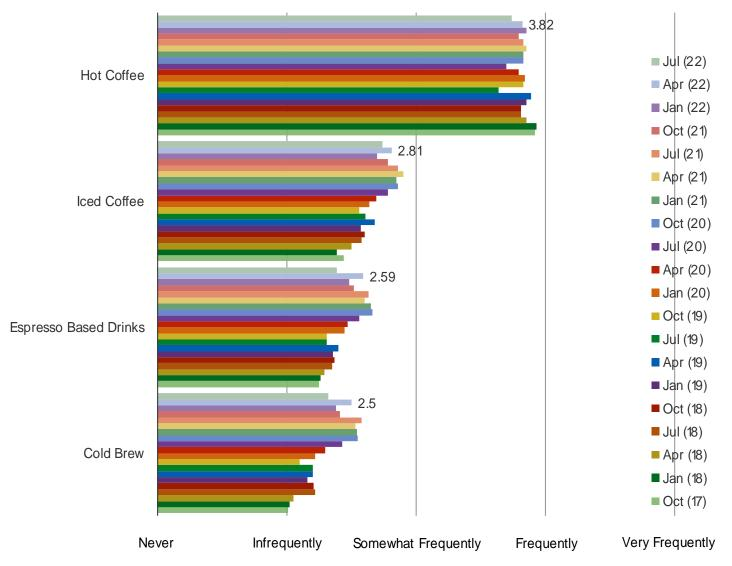
BESPOKE MARKET INTELLIGENCE

Coffee

Audience: 1,500 US Consumers Date: July 2022

US DATA

HOW OFTEN DO YOU DRINK THE FOLLOWING?



BESPOKE MARKET INTELLIGENCE

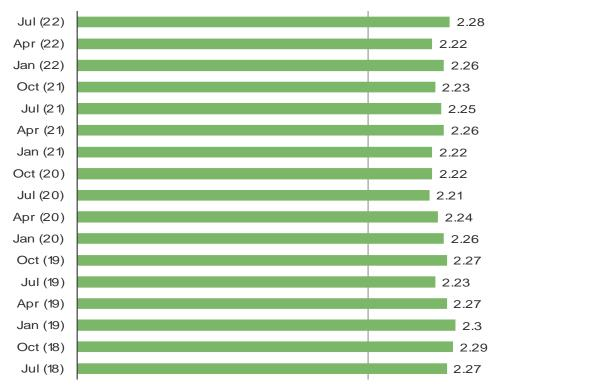
Coffee

Audience: 1,500 US Consumers Date: July 2022

US DATA

WHERE DO YOU PREFER TO GET COFFEE?

Posed to respondents who drink coffee at least infrequently.



Local Coffee Shops

Same

Chains (like Starbucks, Dunkin Donuts, McDonald's, etc)

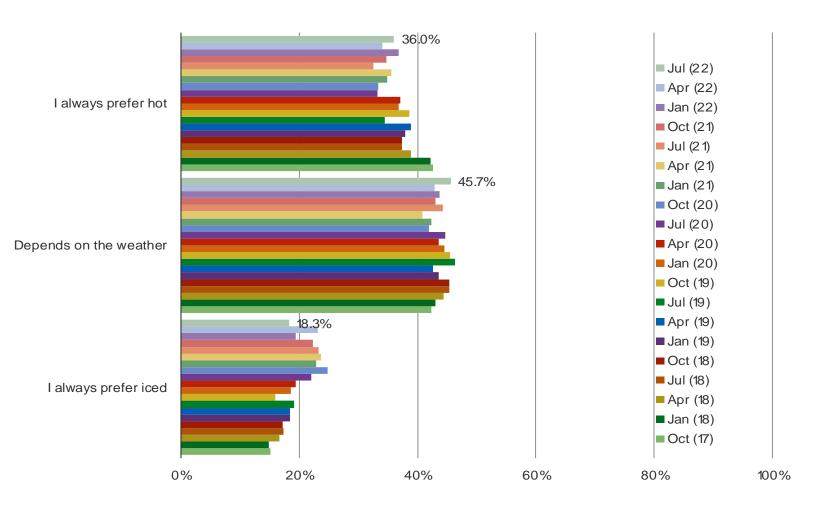
BESPOKE MARKET INTELLIGENCE

Coffee

Audience: 1,500 US Consumers Date: July 2022

US DATA

DO YOU PREFER ICED OR HOT COFFEE TYPE OF DRINKS?



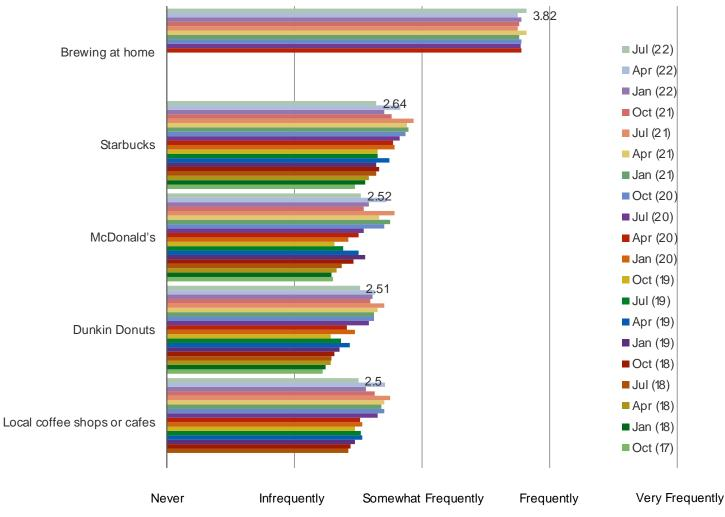
BESPOKE MARKET INTELLIGENCE

Coffee

Audience: 1,500 US Consumers Date: July 2022

US DATA

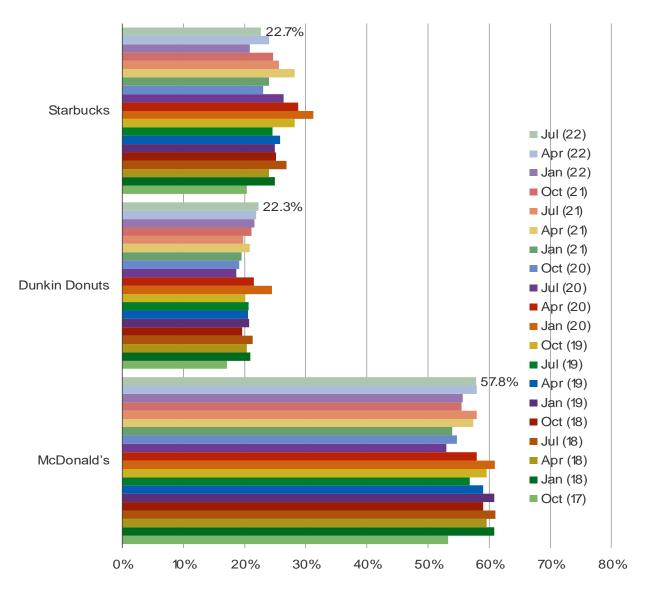
HOW OFTEN DO YOU DRINK COFFEE OR ESPRESSO DRINKS FROM ...



Audience: 1,500 US Consumers Date: July 2022

US DATA

DO YOU REGULARLY OR OCCASIONALLY USE THE FOLLOWING FOR EITHER DINING OUT OR ORDERING TAKEOUT? % YES

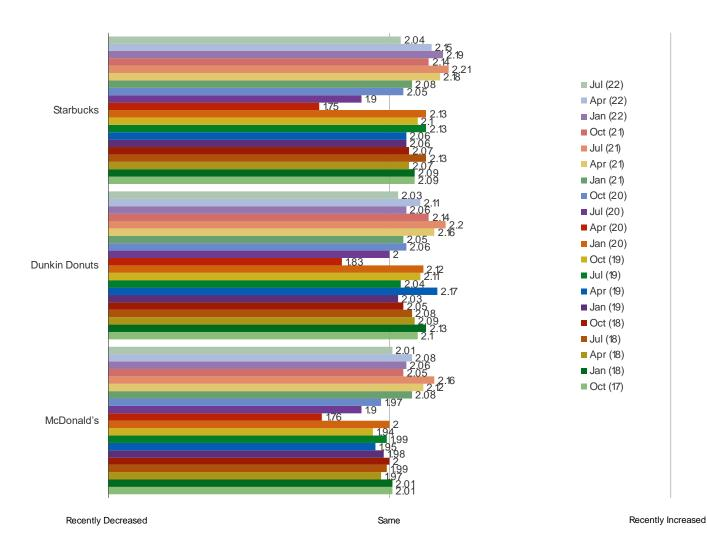


Audience: 1,500 US Consumers Date: July 2022

US DATA

HAVE YOU CHANGED HOW OFTEN YOU TAKEOUT OR DINE HERE?

Posed to respondents who use the following regularly or occasionally.



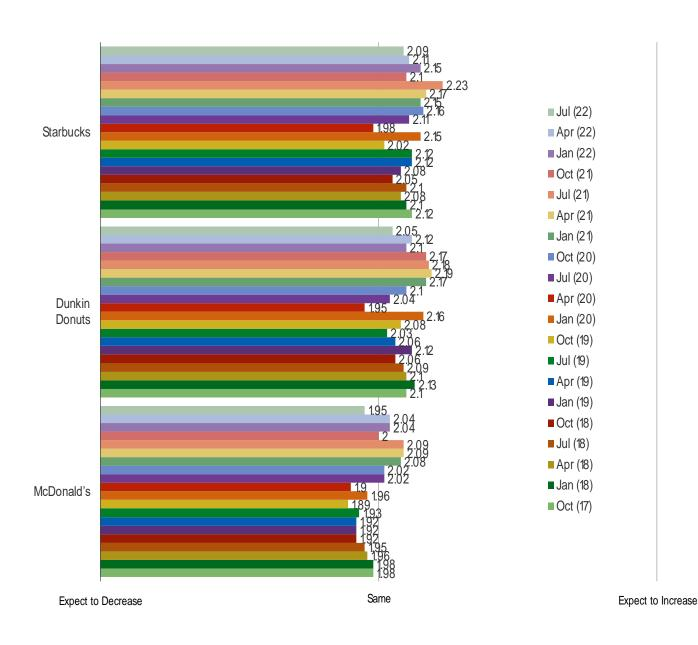
Audience: 1,500 US Consumers

US DATA

Date: July 2022

GOING FORWARD, DO YOU EXPECT TO CHANGE HOW OFTEN YOU TAKEOUT OR DINE HERE?

Posed to respondents who use the following regularly or occasionally.

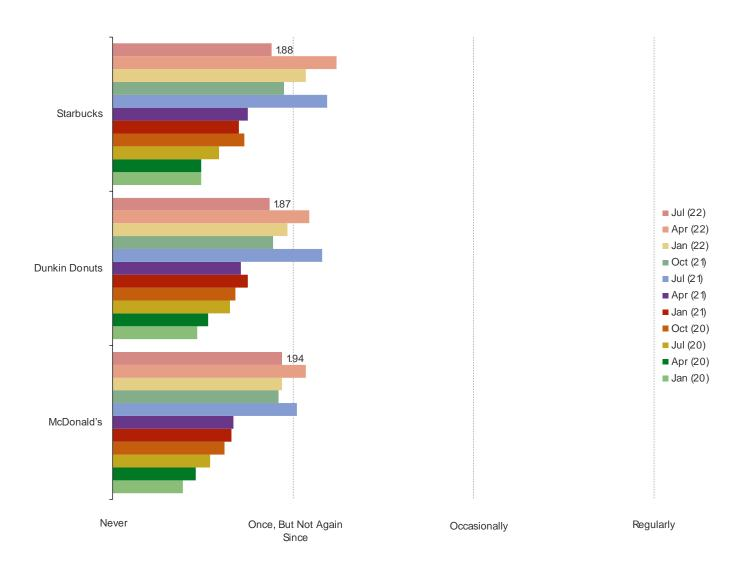


Audience: 1,500 US Consumers Date: July 2022

US DATA

HOW OFTEN DO YOU ORDER FROM HERE FOR DELIVERY THROUGH THIRD PARTY FOOD DELIVERY APPS, LIKE UBER EATS, DOOR DASH, GRUBHUB, POSTMATES, ETC?

Posed to respondents who use the following regularly or occasionally.



Audience: 1,500 US Consumers Date: July 2022

US DATA

WHEN YOU ORDER FROM THIS RESTAURANT THROUGH THIRD PARTY FOOD DELIVERY APPS, ARE THEY ORDERS YOU WOULD HAVE GOTTEN ANYWAY OR ARE THEY ADDITIONAL?

Posed to customers of the following who order it from third party food delivery apps regularly or occasionally.

