Bespoke Market Intelligence

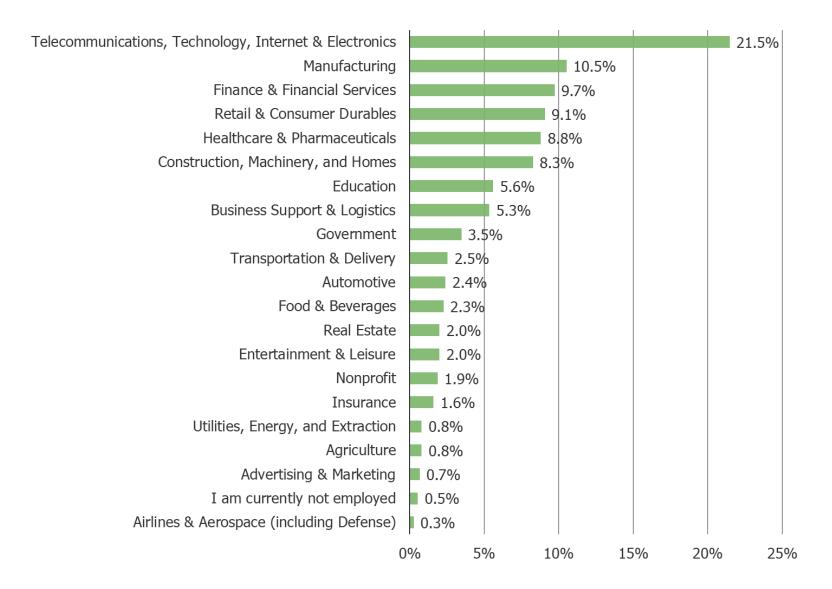
SAAS Subscription Health Survey

April 2022

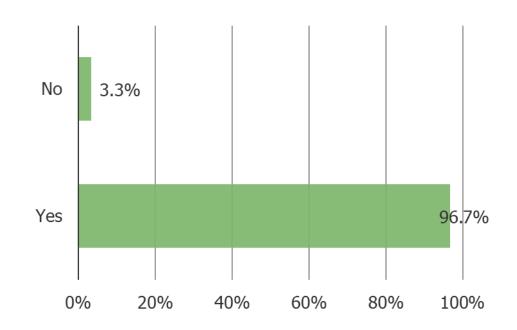
Audience: 750 B2B Respondents

- Management Level, Partner, or Owner of SMB
- And/or IT Decision Maker

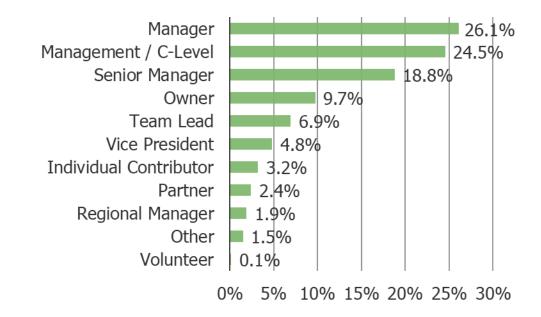
Which of the following best describes the principal industry of your organization?



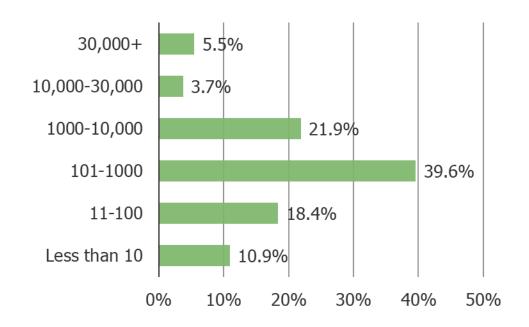
Within your company, do you have decision making authority when it comes to IT software and services that your company pays to use?



What is your job role?



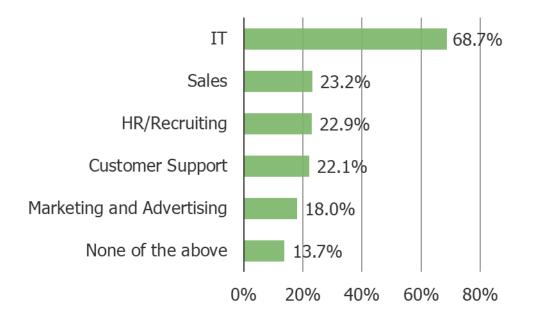
How many employees are there at your company?



What is your company's annual revenue?



Do you work in any of the following departments? Select ALL that apply

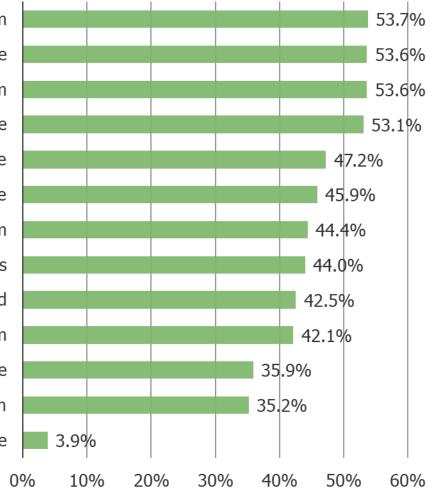


What was your top business-related spending priority last year / this year?



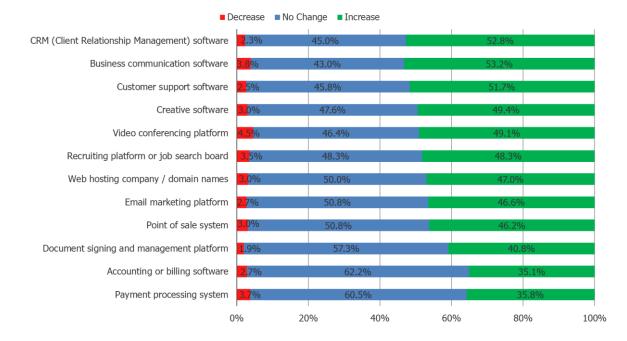
Does your company utilize any of the following? (Select ALL that apply)

| Video conferencing platform | |
|---|-----|
| | |
| Accounting or billing software | |
| Payment processing system | |
| CRM (Client Relationship Management) software | |
| Customer support software | |
| Business communication software | |
| Email marketing platform | |
| Web hosting company / domain names | |
| Recruiting platform or job search board | |
| Document signing and management platform | |
| Creative software | |
| Point of sale system | |
| None of the above | 3.9 |
| 1 | |



Do you expect that your company will increase or decrease how much you spend on the following going forward?

Posed to respondents who self-report that their company currently uses the following:



| | N = |
|---|-----|
| Payment processing system | 402 |
| Accounting or billing software | 402 |
| Document signing and management platform | 316 |
| Point of sale system | 264 |
| Email marketing platform | 333 |
| Web hosting company / domain names | 330 |
| Recruiting platform or job search board | 319 |
| Video conferencing platform | 403 |
| Creative software | 269 |
| Customer support software | 354 |
| Business communication software | 344 |
| CRM (Client Relationship Management) software | 398 |
| | |

Source: 🛞 Bespoke Market Intelligence Survey

How likely are you to add the following solutions in the next year?

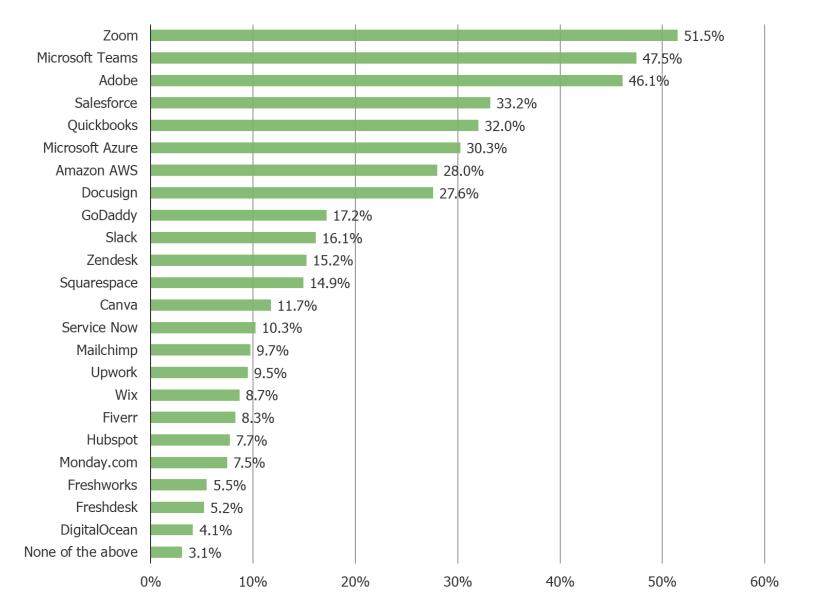
Posed to respondents who self-report that their company DOES NOT currently use the following:

| Definitely NOT Probably NOT | NOT F | robably WILL | Definitely WILL | |
|---|---------------------|--------------|-----------------|---------|
| Accounting or billing software | e 8.9% | 21.6% | 39.7% | 29.9% |
| Customer support software | 9.1% | 23.2% | 38.6% | 29.0% |
| Video conferencing platform | 9.2% | 27.1% | 31.4% | 32.3% |
| Payment processing system | 9.8% | 22.1% | 41.1% | 27.0% |
| Email marketing platform | 7.0% | 28.1% | 38.6% | 26.4% |
| Document signing and management platform | 9.0% | 24.9% | 40.3% | 25.8% |
| CRM (Client Relationship Management) software | 8.8% | 26.1% | 40.1% | 25.0% |
| Business communication software | 8.6% | 30.3% | 35.7% | 25.4% |
| Web hosting company / domain names | 5 <mark>8.1%</mark> | 28.6% | 40.2% | 23.1% |
| Creative software | e 10.8% | 29.3% | 34.3% | 25.6% |
| Recruiting platform or job search board | 9.7% | 26.2% | 43.4% | 20.7% |
| Point of sale system | 13.0% | 29.8% | 36.4% | 20.8% |
| | 0% | 20% 4 | 0% 60% | 80% 100 |

| | N = |
|---|-----|
| Point of sale system | 486 |
| Recruiting platform or job search board | 431 |
| Creative software | 481 |
| Web hosting company / domain names | 420 |
| Business communication software | 406 |
| CRM (Client Relationship Management) software | 352 |
| Document signing and management platform | 434 |
| Email marketing platform | 417 |
| Payment processing system | 348 |
| Video conferencing platform | 347 |
| Customer support software | 396 |
| Accounting or billing software | 348 |

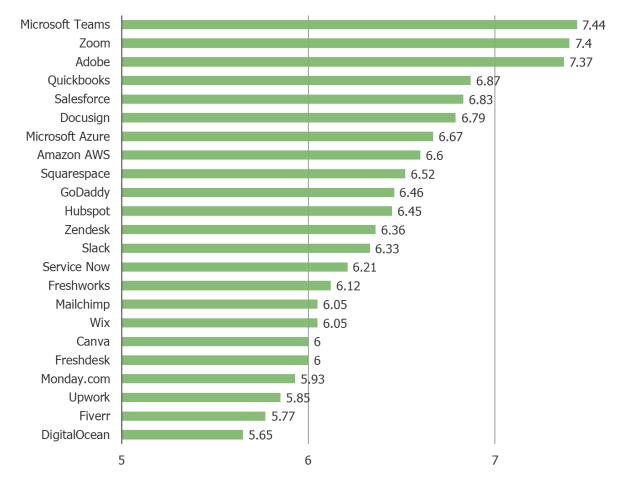
100%

Does your company currently use any of the following?



How much interest do you have in exploring the following platforms in the next year?

Posed to respondents who self-reported that their company DOES NOT use each of the following.

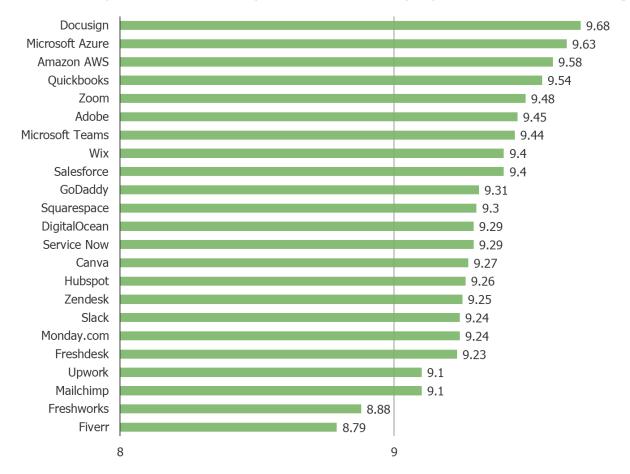


Weighted Average Scale: 1-11 (No interest at all -> Strong Interest)

| | N = |
|-----------------|-----|
| Dobe | 713 |
| DigitalOcean | 719 |
| Fiverr | 688 |
| Monday.com | 694 |
| Upwork | 679 |
| Monday.com | 700 |
| Freshdesk | 711 |
| Canva | 662 |
| Wix | 685 |
| Mailchimp | 677 |
| Freshworks | 709 |
| Service Now | 673 |
| Slack | 629 |
| Zendesk | 636 |
| Hubspot | 692 |
| GoDaddy | 621 |
| Squarespace | 638 |
| Amazon AWS | 540 |
| Microsoft Azure | 523 |
| Docusign | 543 |
| Salesforce | 501 |
| Quickbooks | 510 |
| Adobe | 404 |
| Zoom | 364 |
| Microsoft Teams | 394 |
| | |

How satisfied are you with the following?

Posed to respondents who self-reported that their company uses each of the following.

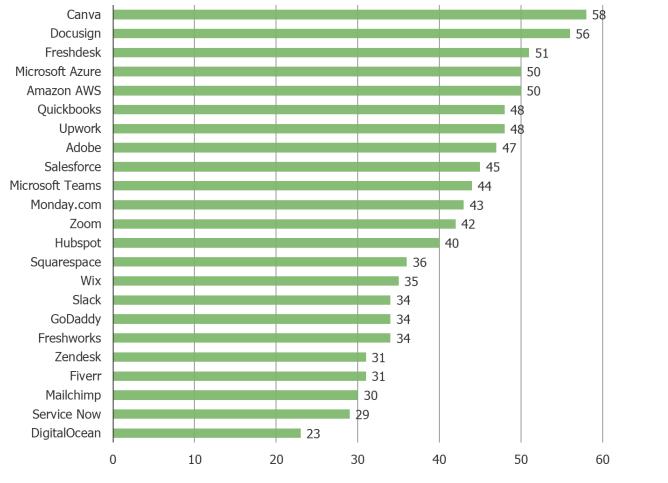


Weighted Average Scale: 1-11 (Not satisfied at all -> Very satisfied)

| | N = |
|-----------------|-----|
| Zoom | 386 |
| Microsoft Teams | 356 |
| Adobe | 346 |
| Salesforce | 249 |
| Quickbooks | 240 |
| Microsoft Azure | 227 |
| Amazon AWS | 210 |
| Docusign | 207 |
| GoDaddy | 129 |
| Slack | 121 |
| Zendesk | 114 |
| Squarespace | 112 |
| Canva | 88 |
| Service Now | 77 |
| Mailchimp | 73 |
| Upwork | 71 |
| Wix | 65 |
| Fiverr | 62 |
| Hubspot | 58 |
| Monday.com | 56 |
| Monday.com | 50 |
| Freshworks | 41 |
| Freshdesk | 39 |
| Dobe | 37 |
| DigitalOcean | 31 |

How likely would you be to recommend the following to a peer or business acquaintance?

Posed to respondents who self-reported that their company uses each of the following.

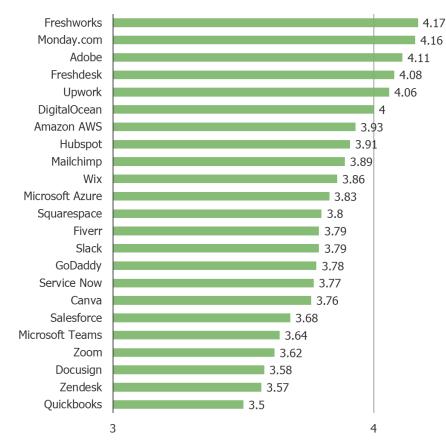


*NPS Calculated

| | N = |
|-----------------|-----|
| Zoom | 386 |
| Microsoft Teams | 356 |
| Adobe | 346 |
| Salesforce | 249 |
| Quickbooks | 240 |
| Microsoft Azure | 227 |
| Amazon AWS | 210 |
| Docusign | 207 |
| GoDaddy | 129 |
| Slack | 121 |
| Zendesk | 114 |
| Squarespace | 112 |
| Canva | 88 |
| Service Now | 77 |
| Mailchimp | 73 |
| Upwork | 71 |
| Wix | 65 |
| Fiverr | 62 |
| Hubspot | 58 |
| Monday.com | 56 |
| Monday.com | 50 |
| Freshworks | 41 |
| Freshdesk | 39 |
| Dobe | 37 |
| DigitalOcean | 31 |
| | |

Do you expect that your firm will add or reduce spending on the following this year compared to last year?

Posed to respondents who self-reported that their company uses each of the following.



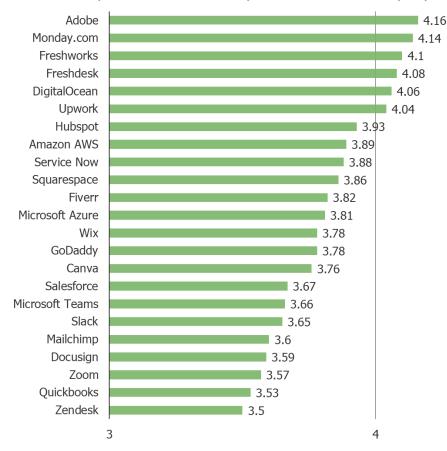
Weighted Average Scale:

- 1 = Significantly Reduce
- 2 = Slightly Reduce
- 3 = No Change
- 4 = Slightly Increase
- 5 = Significantly Increase

| | N = |
|-----------------|-----|
| Zoom | 386 |
| Microsoft Teams | 356 |
| Adobe | 346 |
| Salesforce | 249 |
| Quickbooks | 240 |
| Microsoft Azure | 227 |
| Amazon AWS | 210 |
| Docusign | 207 |
| GoDaddy | 129 |
| Slack | 121 |
| Zendesk | 114 |
| Squarespace | 112 |
| Canva | 88 |
| Service Now | 77 |
| Mailchimp | 73 |
| Upwork | 71 |
| Wix | 65 |
| Fiverr | 62 |
| Hubspot | 58 |
| Monday.com | 56 |
| Monday.com | 50 |
| Freshworks | 41 |
| Freshdesk | 39 |
| Dobe | 37 |
| DigitalOcean | 31 |

Do you expect that your firm will add or reduce spending on the following this year compared to last quarter?

Posed to respondents who self-reported that their company uses each of the following.



Weighted Average Scale:

1 = Significantly Reduce

2 = Slightly Reduce

3 = No Change

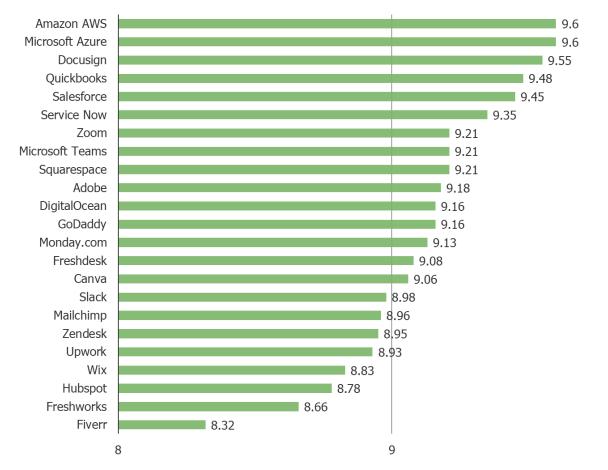
4 = Slightly Increase

5 = Significantly Increase

| | N = |
|-----------------|-----|
| Zoom | 386 |
| Microsoft Teams | 356 |
| Adobe | 346 |
| Salesforce | 249 |
| Quickbooks | 240 |
| Microsoft Azure | 227 |
| Amazon AWS | 210 |
| Docusign | 207 |
| GoDaddy | 129 |
| Slack | 121 |
| Zendesk | 114 |
| Squarespace | 112 |
| Canva | 88 |
| Service Now | 77 |
| Mailchimp | 73 |
| Upwork | 71 |
| Wix | 65 |
| Fiverr | 62 |
| Hubspot | 58 |
| Monday.com | 56 |
| Monday.com | 50 |
| Freshworks | 41 |
| Freshdesk | 39 |
| Dobe | 37 |
| DigitalOcean | 31 |

How important are the following to your business?

Posed to respondents who self-reported that their company uses each of the following.

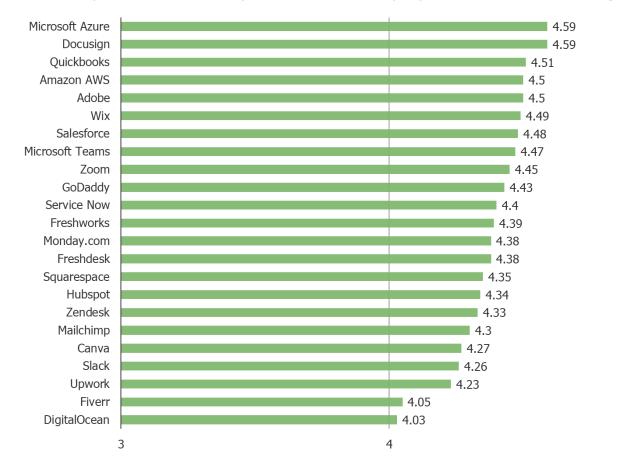


Weighted Average Scale: 1-11 (Not very important -> Extremely important)

| | N = |
|-----------------|-----|
| Zoom | 386 |
| Microsoft Teams | 356 |
| Adobe | 346 |
| Salesforce | 249 |
| Quickbooks | 240 |
| Microsoft Azure | 227 |
| Amazon AWS | 210 |
| Docusign | 207 |
| GoDaddy | 129 |
| Slack | 121 |
| Zendesk | 114 |
| Squarespace | 112 |
| Canva | 88 |
| Service Now | 77 |
| Mailchimp | 73 |
| Upwork | 71 |
| Wix | 65 |
| Fiverr | 62 |
| Hubspot | 58 |
| Monday.com | 56 |
| Monday.com | 50 |
| Freshworks | 41 |
| Freshdesk | 39 |
| Dobe | 37 |
| DigitalOcean | 31 |

How likely is it that your company will still be using the following one year from now?

Posed to respondents who self-reported that their company uses each of the following.



| | N = |
|-----------------|-----|
| Zoom | 386 |
| Microsoft Teams | 356 |
| Adobe | 346 |
| Salesforce | 249 |
| Quickbooks | 240 |
| Microsoft Azure | 227 |
| Amazon AWS | 210 |
| Docusign | 207 |
| GoDaddy | 129 |
| Slack | 121 |
| Zendesk | 114 |
| Squarespace | 112 |
| Canva | 88 |
| Service Now | 77 |
| Mailchimp | 73 |
| Upwork | 71 |
| Wix | 65 |
| Fiverr | 62 |
| Hubspot | 58 |
| Monday.com | 56 |
| Monday.com | 50 |
| Freshworks | 41 |
| Freshdesk | 39 |
| Dobe | 37 |
| DigitalOcean | 31 |
| | |

Weighted Average Scale:

1 =Very Unlikely

2 = Unlikely

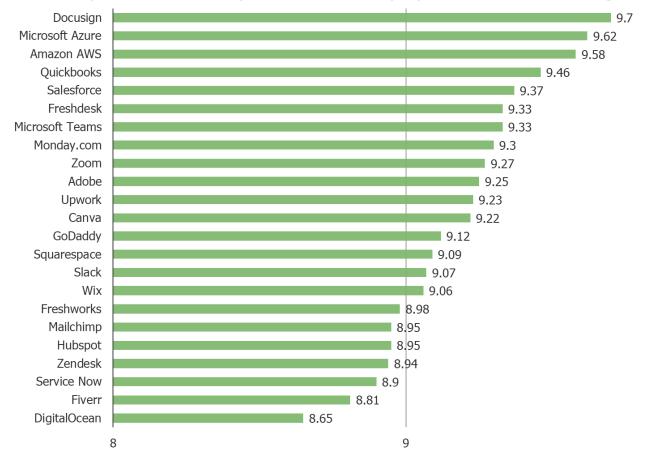
3 = Somewhat Likely

4 = Likely

5 = Very Likely

How do you assess the value your company derives from the following relative to the cost?

Posed to respondents who self-reported that their company uses each of the following.



Weighted Average Scale: 1-11 (Very weak value -> Very strong value)

| | N = |
|-----------------|-----|
| Zoom | 386 |
| Microsoft Teams | 356 |
| Adobe | 346 |
| Salesforce | 249 |
| Quickbooks | 240 |
| Microsoft Azure | 227 |
| Amazon AWS | 210 |
| Docusign | 207 |
| GoDaddy | 129 |
| Slack | 121 |
| Zendesk | 114 |
| Squarespace | 112 |
| Canva | 88 |
| Service Now | 77 |
| Mailchimp | 73 |
| Upwork | 71 |
| Wix | 65 |
| Fiverr | 62 |
| Hubspot | 58 |
| Monday.com | 56 |
| Monday.com | 50 |
| Freshworks | 41 |
| Freshdesk | 39 |
| Dobe | 37 |
| DigitalOcean | 31 |