



PIZZA VOLUME 12

**Audience:** 1,500 US Consumers Balanced To Census

#### CHECK BREAKDOWN: DPZ

# **ENGAGEMENT**

DPZ engagement is trending better relative to the start of the year but lower y/y.

### **DPZ MOBILE APP**

The share of respondents who order through the Domino's mobile app is tracking near series highs.

#### **VISIT CATALYSTS**

Taste and price continue to be the principal drivers of Domino's visits.

#### **DELIVERY APPS IMPACT**

A majority of consumers do not think that third party delivery apps negatively impact their Domino's usage. The share who do not think there is an impact increased sequentially.

# **MENU PRICES**

Consumers continue to point to higher menu prices at Domino's.

**PIZZA** 

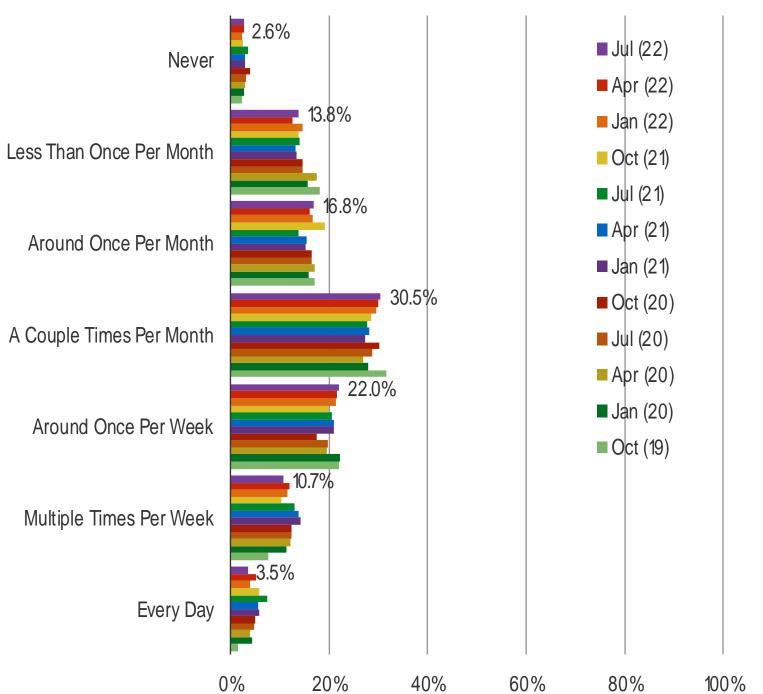
Audience: 1,500 US Consumers

Date: July 2022

# **PIZZA**

#### HOW OFTEN DO YOU EAT PIZZA?

# Posed to all respondents.



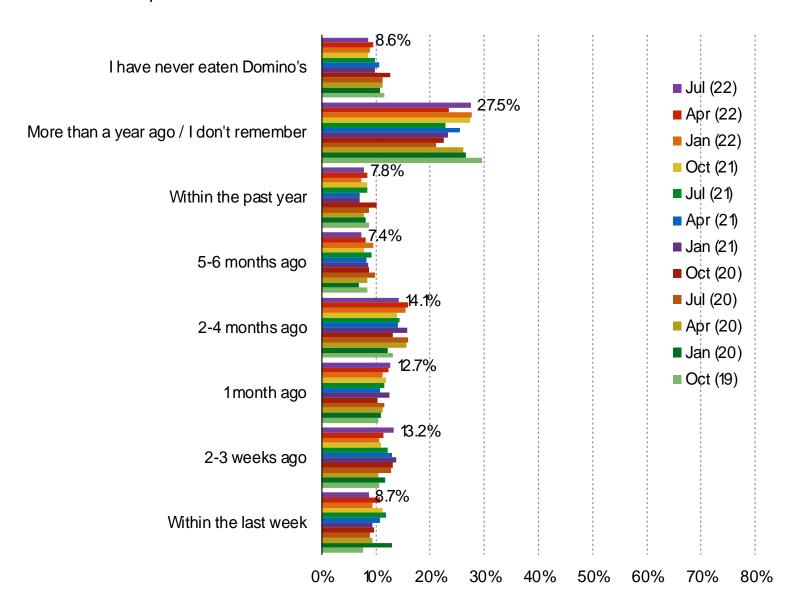
# **DPZ ENGAGEMENT**

Audience: 1,500 US Consumers Date: July 2022

# **PIZZA**

#### WHEN WAS THE LAST TIME YOU ATE DOMINO'S?

## Posed to all respondents.

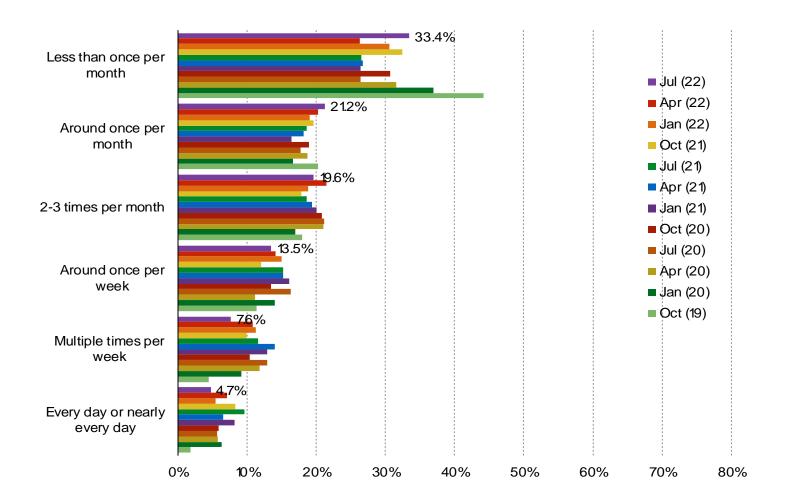


Audience: 1,500 US Consumers

Date: July 2022

## **PIZZA**

#### HOW FREQUENTLY DO YOU TYPICALLY EAT DOMINO'S?

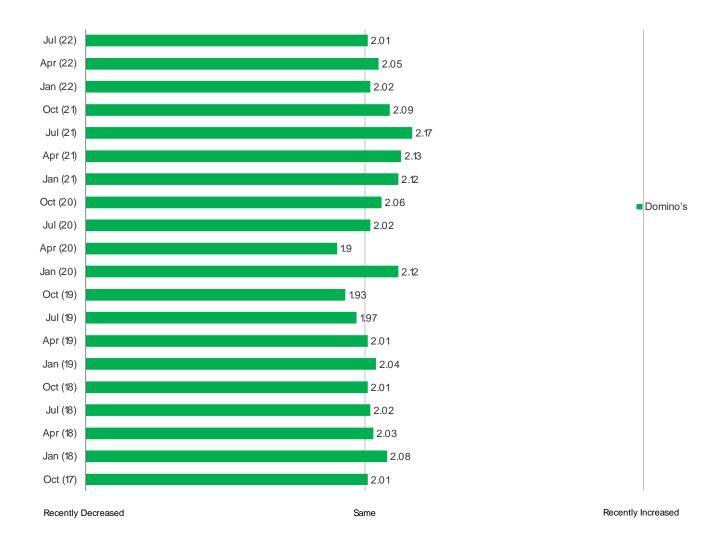


Audience: 1,500 US Consumers

Date: July 2022

# **PIZZA**

#### HAVE YOU CHANGED HOW OFTEN YOU TAKEOUT OR DINE AT DOMINO'S?

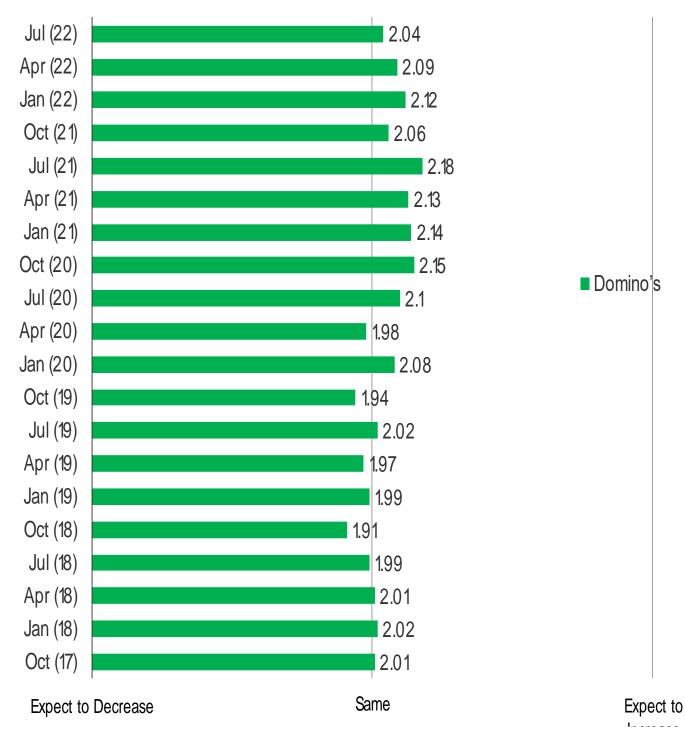


Audience: 1,500 US Consumers

Date: July 2022

## **PIZZA**

#### GOING FORWARD, DO YOU EXPECT TO CHANGE HOW OFTEN YOU TAKEOUT OR DINE AT DOMINO'S?



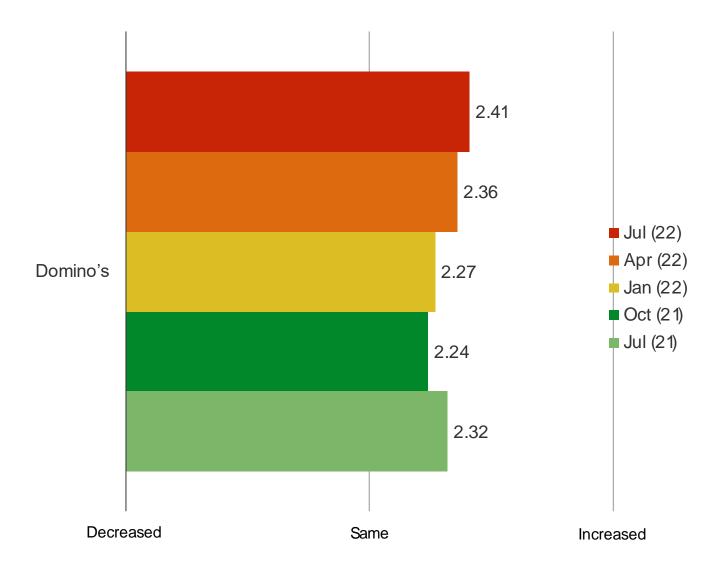
Audience: 1,500 US Consumers

Date: July 2022

# **PIZZA**

#### HAVE YOU NOTICED ANY CHANGES TO MENU PRICES AT THE FOLLOWING RECENTLY?

Posed to respondents who regularly or occasionally eat each of the following.



1 A / 1 A / 1 A /	hacha	COINTO	-con
<i>WWW.</i>		K PII II PI	
WWW.			

BESPOKE MARKET INTELLIGENCE

DPZ and Food Delivery Apps

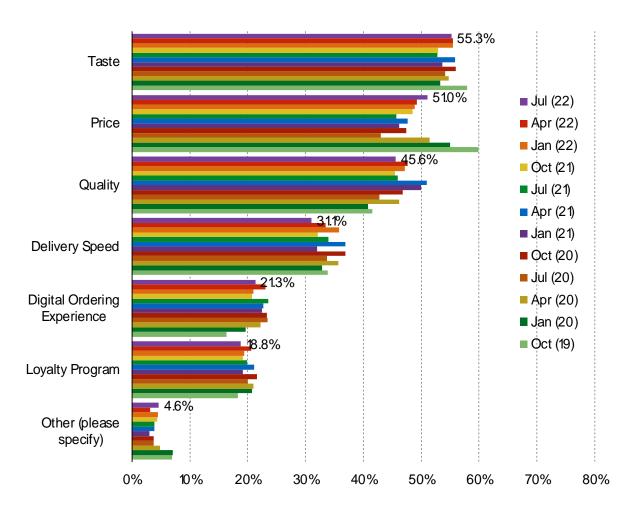
CATALYSTS AND MOBILE ORDERING

Audience: 1,500 US Consumers

Date: July 2022

# **PIZZA**

# WHY DO YOU EAT DOMINO'S (SELECT ALL THAT APPLY)

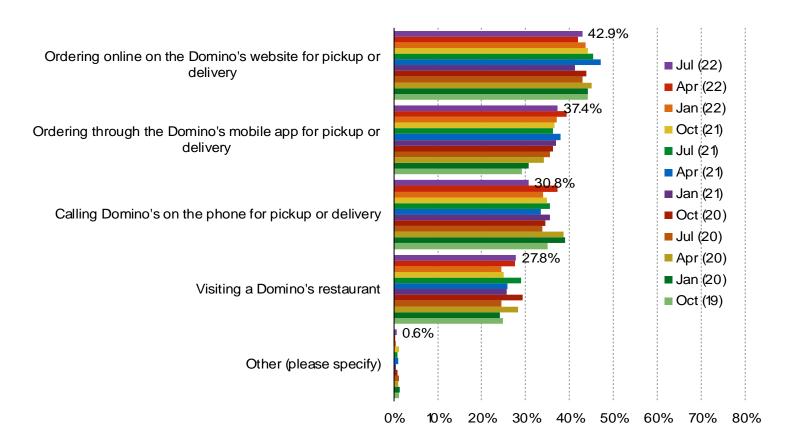


<sup>\*</sup>Of those who filled in "other" most cited reasons related to convenience.

Audience: 1,500 US Consumers Date: July 2022

# **PIZZA**

#### HOW DO YOU TYPICALLY GET DOMINO'S?

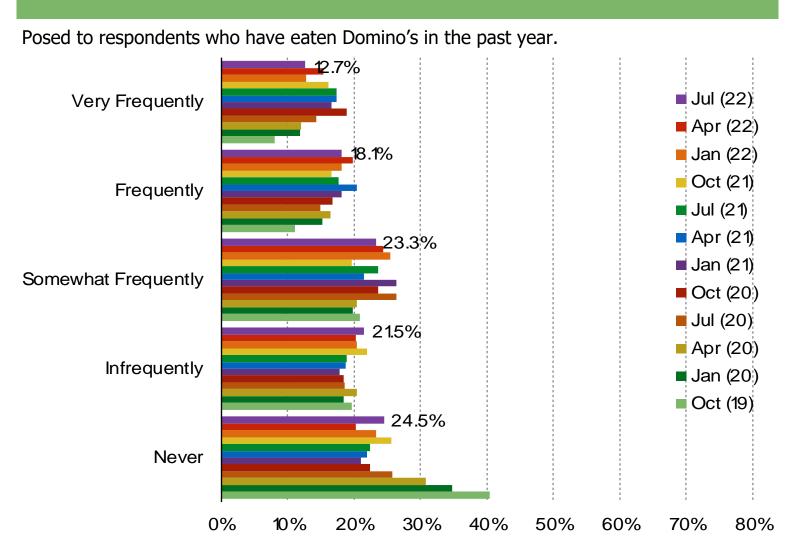


Audience: 1,500 US Consumers

Date: July 2022

# **PIZZA**

#### HOW OFTEN DO YOU ORDER THROUGH DOMINO'S MOBILE APP?



1 A / 1 A / 1 A /	hacha	COINTO	-con
<i>WWW.</i>		K PII II PI	
WWW.			

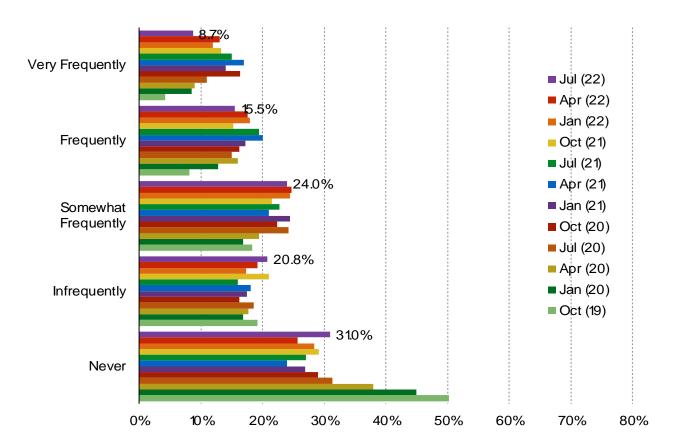
THIRD PARTY FOOD DELIVERY APPS VS. DPZ

Audience: 1,500 US Consumers

Date: July 2022

## **PIZZA**

HOW OFTEN DO YOU ORDER (FROM ANY RESTAURANT) THROUGH THIRD PARTY FOOD DELIVERY APPS? (IE. UBER EATS, DOOR DASH, POSTMATES, GRUBHUB, ETC)



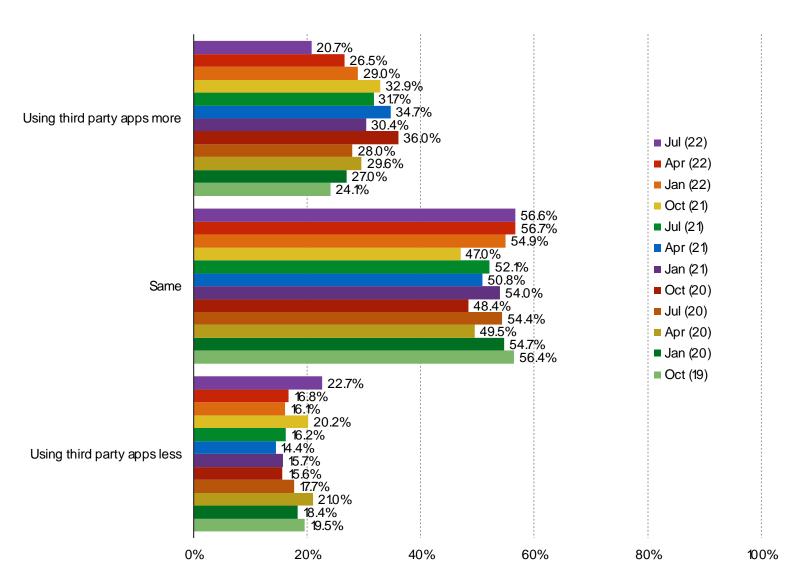
Audience: 1,500 US Consumers

Date: July 2022

# **PIZZA**

HAVE YOU BEEN USING THIRD PARTY FOOD DELIVERY APPS (UBER EATS, DOOR DASH, POSTMATES, GRUBHUB, ETC) MORE OR LESS OVER TIME?

Posed to respondents who have eaten Domino's in the past year AND order from third party food delivery apps.



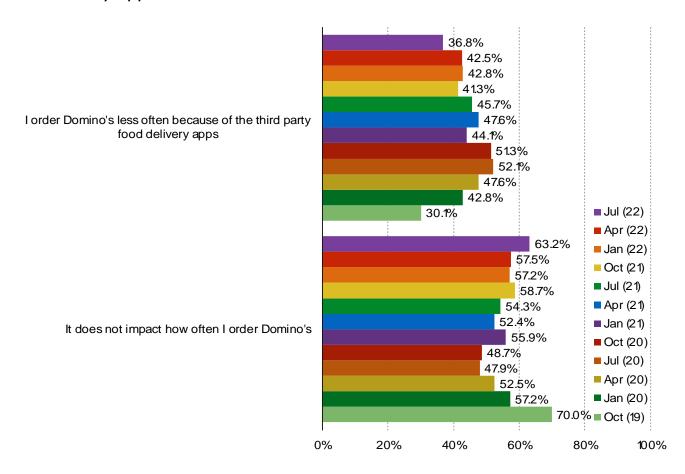
Audience: 1,500 US Consumers

Date: July 2022

## **PIZZA**

DOES YOUR USAGE OR THIRD PARTY FOOD DELIVERY APPS (UBER EATS, DOOR DASH, POSTMATES, GRUBHUB, ETC) HAVE ANY IMPACT ON HOW OFTEN YOU ORDER DOMINO'S?

Posed to respondents who have eaten Domino's in the past year AND order from third party food delivery apps.



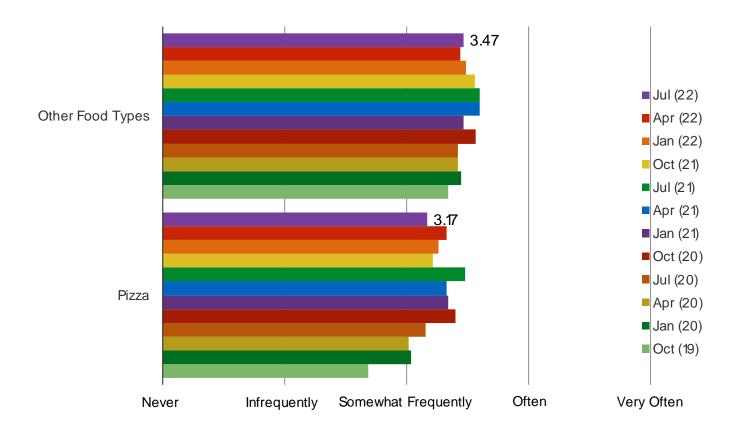
Audience: 1,500 US Consumers

Date: July 2022

# **PIZZA**

WHEN YOU ORDER THROUGH THIRD PARTY FOOD DELIVERY APPS, ARE YOU ORDERING PIZZA OR OTHER FOOD TYPES?

Posed to respondents who have eaten Domino's in the past year AND order from third party food delivery apps.



Audience: 1,500 US Consumers

Date: July 2022

# **PIZZA**

WOULD YOU ESTIMATE THAT YOU HAVE BEEN INCREASING OR REDUCING YOUR CONSUMPTION OF DOMINO'S OVER THE PAST YEAR OR SO?

